

# **Technical Data Sheet Type 72**



3/2-way solenoid valve

NC - Valve normally closed (as standard)

NO - Valve normally open (as option)

Direct operated piston design valve. No differential pressure is necessary for operation. When energized, the valve seat is opened directly. In standard (NC) the valve closes with spring power.

Solenoid valve for gaseous and liquid media

### **TECHNICAL SPECIFICATIONS**

Type of control	Direct operated, no pressure difference necessary					
Design	Piston design					
Connection	Threaded G1/8 - G1/2 DIN ISO 228/1 (BSP) Further connections like NPT on request					
Installation	Preferable with actuator upright					
Pressure	0 - 90 bar (see table on page 2)					
Medium	Clean, neutral, gaseous and liquid media					
Viscosity	22 mm²/s					
Temperature range	Medium: -10 °C up to +80 °C  Ambient: -10 °C up to +50 °C  In consideration of the restrictions described on page 4					
Body material	Brass 2.0401 / 2.0402 Stainless steel 1.4305 Stainless steel 1.4571					
Metallic inner parts	Messing und Edelstahl					
Sealing	FKM, EPDM, PTFE					
Supply voltage	AC~ 24V, 110V, 230V DC= 12V, 24V Other supply voltages on request					
Voltage tolerance	-10% / +10%					
Power consumption	.182 = 6,8 Watt .178 = 5,2 Watt № .032 = 11 Watt .148 = 10 Watt № .012 = 18,5 Watt					
Protection class	IP65 acc. to DIN 60529					
Duty factor	100% ED-VDE 0580					
Connection type	Plug					
Ex-proof	acc. to 2014/34/EG(ATEX) Further Ex-proof on request					

### **VALVE FEATURES**

- No pressure difference required
- High life time
- Simple compact valve design
- Low weight
- High-quality materials
- Reliable and sturdy sealing elements
- Long-term availability of spare parts

#### **FUNCTION**

NC - non pressurized closed NO - non-pressurized open





# **CERTIFICATES**







# ORDERING SYSTEM



### **TECHNICAL FEATURES**

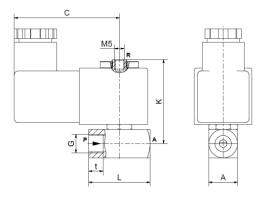


			max. pressure for coils			ATEX		
Seat Ø mm	Kv-value m³/h	Standard type	.182	.032	.012	.012-NO	.178	.148
1,0	0,06	.7230/1004/	-	-	0-90	-	-	-
1,0	0,06	.7230/1002/	0-10	0-25	0-50	0-25	0-10	0-20
1,5	0,09	.7231/1002/	0-8	0-15	0-25	0-15	0-5	0-10
2,0	0,13	.7232/1002/	0-6	0-11	0-22	0-11	0-3	0-8
2,5	0,16	.7233/1002/	-	0-8	0-15	0-8	-	0-6
3,0	0,20	.7234/1002/	-	0-6	0-10	0-5	-	0-3

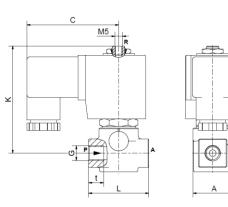
The flow rate mentioned in the table applies to the strongest coil.

# **DIMENSIONS**

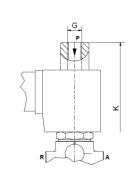
Design 1 Brass with coil .182 (.178) and all stainless steel variations



Design 2 Forged brass with coil .032 / .012 (.148)



Detail NO - normally open



Coil	.182 / .178*	.032 / .148*	.012	.012-NO				
Туре	.7230-34	.7230-34	.7230-34	.7230-34				
G	1/8	1/8	1/8	1/8				
Α	15	28	28	28				
С	55	59	61	61				
K	44	72	72	85				
L	32	40	40	40				
t	7,5	10	10	10				
kg	0,2	0,4	0,5	0,55				
*Differing dimension "C" for ATEX-coils								

Dimensions for connection sizes G1/4, G3/8 and G1/2 on request.

#### **INFORMATION**



- It is imperative to observe the installation and safety instructions in our operating and service manuals.
- For information on our GSR ordering code, please refer to our catalogs. If you have any questions, we will be glad to assist you.
- Required ordering information: valve type, function NC/NO, pressure range, connection, nominal width, medium, flow rate, medium and ambient temperatures, connection voltage.
- Detailed production-specific drawings and other technical information will be made available when an order is placed

#### **PLEASE NOTE**

Each individual application decides which valve type is required, the main factor being the resistance of the materials to the operating medium. The correct selection of materials requires knowledge of the concentration, temperature and degree of contamination of the medium. Other criteria include the operating pressure and max. volumetric flow, since , in addition to high temperatures , high pressures and high flow rates must also be taken into account when selecting the materials.

All materials used for our valves, be it housing, seals or magnets, will be carefully selected in view of the different application areas. Any information given is non-binding and serves for orientation only. No claims under warranty can be derived therefrom.

#### Heating and power of solenoid coils

The GSR default solenoid valves are designed for continuous operation (100% ED = power-on time) under normal operating conditions. The pulling force of a solenoid coil is basically influenced by three elements:

- The self-heating of the magnetic coil
- The medium temperature
- The ambient temperature

GSR solenoid coils are by default designed for a maximum ambient temperature of +35 °C. This specification applies for the maximum allowable operating pressure specified in the data sheet of the corresponding valve, 100% duty cycle and a medium temperature of +80 °C.

A higher ambient temperature is possible, when lower values are applied for the other influencing parameters. When the max. operation pressure and max. ambient temperature of +50 °C is given the medium temperature is not allowed to be higher than max. +50 °C. In addition to that, deviations from the default design temperature range are possible, e.g. when temperature coils or other constructive measures are used. Please contact the GSR headquarters to discuss the specific application.

More precise specifications and technical data with regard to the operating conditions can be found in the data sheets of the solenoid coils and the solenoid valve regarded. Please observe that the surface temperature of a permanently loaded coil can amount up to +120 °C, solely by the self-heating of the coil. The power consumption of our default solenoid valves was calculated to DIN VDE 05820 for a coil temperature of +20 °C.

- The GSR logo is a registered trademark of GSR Ventiltechnik GmbH & Co. KG.
- Note: All texts and images are the property of GSR Ventiltechnik GmbH & Co. KG and must not be replicated
  or modified, not even in part, without written approval.
- Original products may differ from the product images shown, due to different materials and the like.
- · Subject to error and changes.

Stand: 07.17, MK-MG, Version 1.